# **Simplex**

## True Alarm<sup>®</sup> Fire Alarm Systems

Fire Alarm Network Annunciators:

TrueSite<sup>™</sup> Workstations

UL, ULC, CSFM Listed; FM Approved; MEA (NYC) Acceptance\*

## Features

#### TrueSite Workstation fire alarm network functions:

- Supports standard fire service annunciation icons to provide firefighter and first responders with critical fire response information
- Custom alarm and system messages can intuitively guide emergency responders; important information (HAZMAT locations, contact information, etc.) can be quickly presented
- Color graphical annunciation and control capacity for up to 50,000 points or point groups
- Extensive historical logging; up to 500,000 events with operator notations; information is compatible with spreadsheet and database programs for report customization
- Optional interface to Digital Alarm Communicating Receiver (DACR) integrates multiple systems onto a single workstation\*
- Multiple password controlled operator levels with selectable feature access
- Available optional connections for printers or other compatible systems (see details on page 7)
- Agency listed systems are supplied with Windows<sup>®</sup> Vista<sup>®</sup> Business operating system (operation is also compatible with Windows XP operating system)

#### Graphic screens details:

- Over 30,000 custom field generated and edited graphic screen capacity is available
- Multiple import and export formats are supported (refer to page 3 for details)

#### Enhanced operator interface features:

- *Floatable and dockable windows* allows windows to either be fixed (docked) or floatable; floatable windows and dual monitors allow the Alarm List Window to be on one monitor and the Graphics Window on the other
- *Pan-and-zoom graphic controls* features allow precise dynamic navigation within a screen for rapid and convenient selection of the area of interest
- *Configurable icon touch size* coordinates zoom level with the need to accurately select the icon of interest
- *User defined coverage zones* allow user defined areas or zones within a graphics screen to be highlighted to indicate the area of activity without zooming into the point of interest
- *Configurable zoom levels* provide an automatic zoom level when the point of interest is selected
- *Enhanced auto-jump* allows the screen view to be selected to automatically jump to the Graphic Screen Window at a predetermined zoom level with the active device centered on the screen; alternately, the system can be selected to auto-jump to the Alarm List window
- *Captive operation* dedicates the screen to the TrueSite Workstation; other applications are unavailable
- *Non-Captive operation* allows other Windows applications to function (word processing, spreadsheet, etc.); however, workstation activity takes precedence



TrueSite Workstations can Optionally Support Dual Monitors (shown as expanded desktop mode)

## Features (Continued)

## Simplex<sup>®</sup> Fire Alarm Network capabilities:

- Multiple workstations on the same network can perform redundant operation or different functions
- Graphical diagnostic tools identify network node and loop status
- Connect to up to four separate network loops
- Set-host service functions allow access to remote network node data including individual TrueAlarm<sup>®</sup> analog sensors
- View or print TrueAlarm service reports and print graphic screens (see page 7 for printer compatibility)
- Compatible with IMS (Information Management Systems) and GCC (Graphic Command Center) on the same fire alarm network
- 2120 Multiplex Serial Line Interface (SLI) allows connection to up to eight, 2120 Multiplex systems

#### Selectable packaging:

- Computer is available as desktop or rack mount with mouse operation and/or touchscreen operation providing convenient user interface
- High resolution (1280 x 1024) LCD monitors:
  - 17 or 19 inch diagonal standard desktop
  - 17 or 19 inch diagonal desktop with touchscreen
  - 19 inch diagonal rack mount with touchscreen
- Optional video card supports dual monitors providing either expanded desktop (dualview) or duplicate screen (clone) operation

#### Agency listing details\*:

- UL 864 & ULC-S527 as Control Unit Accessory
- UL 864 & ULC-S559 for Fire Proprietary Supervising Station Receiver
- UL 1076 for Proprietary Security
- UL 1610 for Central Station Security
- \* Refer to page 6 for additional product listing information. This product has been approved by the California State Fire Marshal (CSFM) pursuant to Section 13144.1 of the California Health and Safety Code. See CSFM Listing 7300-0026:323 for allowable values and/or conditions concerning material presented in this document. It is subject to re-examination, revision, and possible cancellation. Accepted for use – City of New York Department of Buildings – MEA35-93E (does not include model 4190-8403). Additional listings may be applicable; contact your local Simplex product supplier for the latest status. Listings and approvals under Simplex Time Recorder Co. are the property of Tyco Safety Products Westminster.

## Description

**Network Annunciation.** TrueSite Workstations provide annunciation, status display, and control for Simplex Fire Alarm Networks using a personal computer based graphical interface with a high resolution, color display. Response buttons with realistic icons provide control switches specific to the operation being performed.

**Multiple Workstations** can be installed on the same network for redundancy or to route (vector) point type annunciation to the appropriate workstation depending on type, location, or other criteria. A separate TrueSite Workstation can also be dedicated as a maintenance terminal for performing higher level network operations.

**DACR Compatible.** For systems requiring information from remote control panels via DACTs (Digital Alarm Communicating Transmitters), workstations can be equipped to communicate directly with a compatible DACR; refer to page 5 for details.

#### TrueSite Workstation Operation

**Operation.** When fire alarm network status changes occur, the screen displays the type and location of the alarm (or other activity) and the appropriate header buttons appear. In the example shown below in Figure 1, Fire, Priority 2, Supervisory, and Trouble are shown.

**Sample Screens.** The screens shown in Figure 1 (below) and in Figure 2 on page 3, were captured from a TrueSite Workstation with an optional 4190-6038 video card providing an extended desktop area (dual view mode).

## TrueSite Workstation Operation (Continued)

**Ease of Operation.** With touchscreen monitors, the operator touches the screen area in alarm (or uses the mouse control) to access a more detailed view of the alarmed zone or device. With the proper password access, the operator has the ability to acknowledge alarm conditions, activate signal silence, and perform system reset directly from the workstation screens.

**Programmable Activity Timeout** allows an unattended monitor to revert to the login screen when the configured time period expires.

**Individual User Preferences** appear when the user logs in. Options include: Font Size (default or large); Toolbar Size (small or large); Interface Theme (MS Office 2003 or System); Floating Window Options (select whether to show Menu bar or show Tool bar); Application Mode Options (captive environment or non-captive environment).

**Customized Response.** Custom alarm and trouble messages can be added and field edited to provide operator response assistance. Point specific information, such as hazardous material storage and lists of people to notify, can be automatically or selectively displayed.

**Historical Log and List Details.** Figure 1 below shows historical log details. The display format is similar to the display for active list items such as the alarm list. Displayed information can be sorted on-screen by each category shown (number, time, date, point name, etc.). List information can be reviewed on the screen, printed at a local or remote system printer, or can be written to an electronic file for compatibility with spreadsheet and database programs.

Figure 1. TrueSite Workstation Sample Historical Log Screen

## **Password Control**

**Multiple Access Levels.** Operator access level is determined during log-in. Functional access needs to be selected to match the training and responsibility of the operator. Operators with additional TrueSite Workstation and fire alarm network training may be qualified for access to sensitive areas. For operators who are primarily concerned with immediate facility security, a lower level access will provide the information necessary for proper response but will not allow access to key parameters that determine overall system/network operation.

## **Graphics Screens**

**Site and Floor Plan Details.** Graphics screens can provide easily recognizable site plan and floor plan information. The level of detail can be customized for the specific facility to easily and accurately direct the operator to the immediate area of interest.

**Graphic Screen Controls.** The graphic screen below was set to float and was moved to the right side monitor. Icons can be added to identify the location and type of the device of interest and the graphics control toolbar (located at the top of the graphic) can be used to pan and zoom for more precise detail. Programmable view buttons can be added with selectable area and zoom level.

**Custom Banner and Main Screen Background.** The banner area shown with a Simplex logo in Figure 1 can be customized (bitmap area is 1024 x 68 pixels). The main screen background (viewable prior to login) can be customized with a bitmap of up to 1000 x 525 pixels.

## Graphics Screens (Continued)

Action Messages. In addition to screen text or graphic information, the operator can be presented with specific action messages that provide emergency response information and directions. These action messages are easily field edited for local requirements. The appropriate action message in the screen below would be found in the Acknowledge dialog box.

**Auto-Jump to Graphics or Alarm List.** Select per point whether activity should cause a jump to a list format or to the associated graphic screen.

#### **Supported Graphics Formats:**

- DWG Import Formats: AutoCAD<sup>®</sup> R9, 10, 11-12, 13, 14, 2000-2002, 2004-2006, and 2007
- DXF Import Formats: AutoCAD R14 and 2000
- Export Formats: AutoCAD 2000 DWG/DXF format (allows editing in AutoCAD 2000 or later)
- Import drawing files: DWG, WGS, IMS/GCC DOC files, WMF, and BMP

#### Individual Point Service Access

**Qualified Operator Detail Access.** The workstation operator's interface provides service level access to network information that is not normally "public." Network "private" point information can be accessed using the Set-Host feature, and logging into the database of the network and node of interest. With this operation, individual point information can be accessed and controlled as required by qualified service personnel with proper password access.

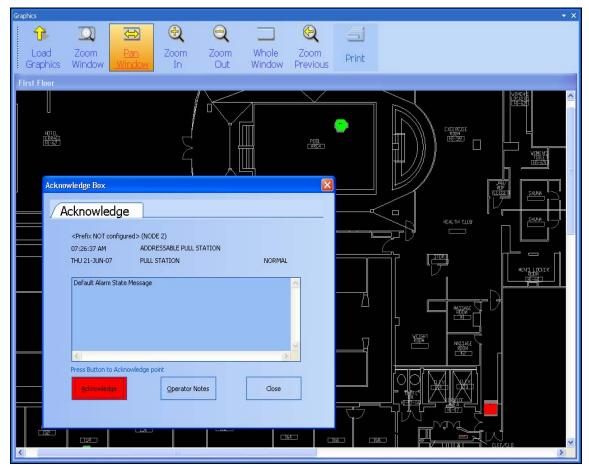


Figure 2. TrueSite Workstation Sample Graphic Screen

## **Network Diagnostics**

**Graphical Network Status Views.** Automatic, built-in diagnostics are available to provide graphical views of Network topology and Network status. Missing communications links due to wiring breaks or shorts as well as inactive network nodes are indicated clearly to guide in returning the system to normal. Information screens are available to provide detail about each specific network node. Network level functions such as timekeeper node and monitor node are indicated as well as identification of the node being used for the diagnostic.

## **Revision Compatibility**

Compatibility with TrueSite Workstations requires the following software versions.

Fire Alarm Network Interface (4120)				
4190 GCC/IMS/NPU	Master Version 2.07 (or later)			
4100U	Master Version 11.03 (or later)			
4100	Master Version 9.02 (or later)			
4020	Master Version 9.02 (or later)			
4010	Master Version 3.01 (or later)			
4002	Network Firmware Version 3.20.92 (or later)			
2120 (SLI) Interface				
2120	Master Version 5.44 (or later) Network Interface Version 3.02 (or later)			

## Multiple Network Connections

When extensive network expansion or interconnection of existing, separate networks is required, up to four network loops may be interfaced using the TrueSite Workstation.

Each network loop is connected to its own network interface module allowing the workstation to appear as a node in each individual loop. With the workstation as a network loop interface, information from one loop can be passed along to another loop.

With a multi-loop network connection, the TrueSite Workstation is a node member of each network loop with up to 98 additional nodes per loop. This allows up to 392 total nodes and the workstation (393 total) to be interconnected.

## **Multi-Loop Operation Features**

#### Improved survivability:

- Individual network loops operate independently
- In the event of loss of one or more loops, remaining loops continue to operate

#### Loop independence:

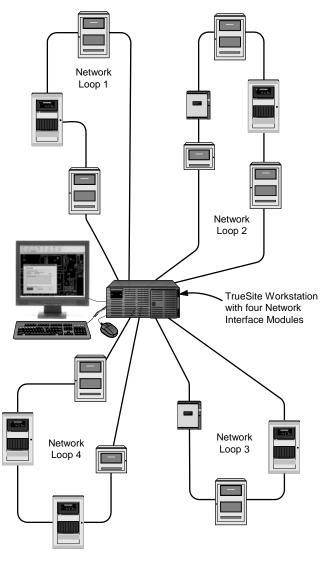
- Loops can operate at different data rates to satisfy individual conditions (9600 or 57,600 bps, selectable per loop)
- New loops can be added without impacting existing loops

## Assists with phased-in system expansion:

- Each loop can be installed as a stand-alone network allowing local node programming to evolve as required
- When construction or renovation reaches completion, loops can be combined for coordinated facility protection

## TrueSite Workstation hardware requirements:

- Each loop requires a dedicated Network Interface Card with two media modules
- A maximum of four Network Interface Cards are allowed per workstation



Typical Interface of Multiple Network Loops Using a TrueSite Workstation

## **DACR Interface**

**DACR Support.** For control panels that are not network compatible or may be too remote for a network connection, the TrueSite Workstation can communicate to a compatible DACR (Digital Alarm Communicating Receiver) via an RS-232 port (requires application software option 4190-5051, see compatibility list below). Remote control panels equipped with DACTs communicate their local event status (or individual point status if capable) to the DACR using dial-up telephone connections. The DACR forwards the individual panel status to the workstation for information processing and history logging.

Compatible DACRs. Compatibility includes:

- Sur-Gard<sup>TM</sup> Model System III
- Model D6600 by Bosch (formerly Radionics)
- AES Intellinet 7705i Wireless-to-Internet receiver
- Sur-Gard Model MLR2-DG (legacy product)

**DACR Events.** The TrueSite Workstation handles DACR points as though they were network points. Graphics can be displayed and point status changes can be easily acknowledged. Point acknowledgement occurs locally on the workstation since communications between the DACT and DACR are from DACT to DACR only. Remote panels need to be Acknowledged, Silenced, or Reset at the individual panel. Point events are entered into the workstation history log as part of its 500,000 event storage capacity.

**Supported DACR/DACT Formats.** Compatible DACRs support standard reporting formats including: ADEMCO **CID** (Contact ID<sup>®</sup> format), **SIA Level 1**, **BFSK; and 3/1 and 4/2**. A CID account can be configured on the TrueSite Workstation to be either panel event reporting or with individual point reporting. The other formats provide panel event reporting only.

## TrueSite Workstation Points for DACR Accounts.

Workstation points are associated with a DACR account number. Standard event points have up to a 19 character label for each point. CID point reporting has up to a 40 character label. DACR event categories include: **Fire Alarm, Priority 2 Alarm, Supervisory Alarm, Trouble, Utility Status**, and **Unknown Point** (CID format only). An occurrence of any of these events will be prefixed with the 19 character account label.

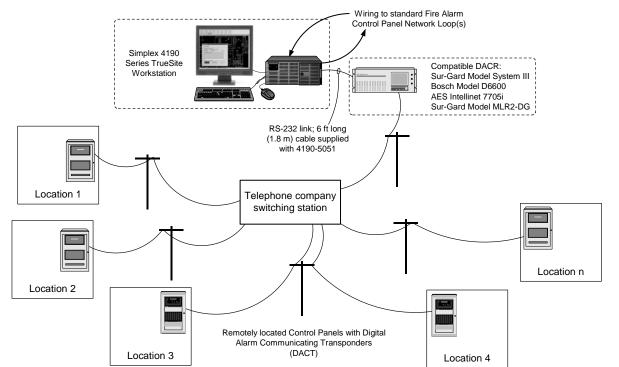
**Public Points.** The Workstation can be selected to make DACR associated points public to the fire alarm network for monitoring by other network nodes if required.

DACR Status Tracking. The DACR connection to the workstation is supervised with the following trouble conditions tracked by the workstation: Communications Loss, (between DACR and workstation), Initialization Failed (the workstation to DACR connection did not successfully establish), Unknown DACR Message, (the DACR sent a message that was not understood by the workstation), and Unknown DACR Account (the account information received does not correlate to an workstation point).

**Supervision of DACTs.** The workstation is programmed to expect and log periodic supervisory transmissions from the DACTs via the DACR. Failure to receive a supervisory transmission will cause a trouble event on the TrueSite Workstation.

**Event Restoration.** When the workstation receives an event restoration from the DACR, it restores that point's status record to normal. The workstation has the ability to manually restore a point to normal in the event that a restoration occurred that was not forwarded to the workstation.





## **Product Selection**

Ca	tegory	Model	Description					
		4190-8401	Standard TrueSite Workstation, listed to UL 864 & ULC-S527 as Control Unit Accessory; Listed to UL 1610, Proprietary Security, with					
	em Type	4190-8402					nputer, monitor, & software	Each
(select as required)			TrueSite Workstation III 864 & III C-S559 listed as Fire Proprietary					
* NOTE: Windows Vista Business operating system is not provided with 4190-8603 Software Only packages. For software only packages purchase operating system locally as required.		4190-8403	Supervising Station Receiver; includes 4190-6006 UL I/O Card and bracket for securing AC input wiring; requires selection of computer, monitor, and software; installation requires direct wired AC Power and UPS Secondary Power source per applicable local code; listed to UL 1610 with listed DACR; listed to UL 1076, Proprietary Security Service; (Note: MEA acceptance is not applicable for this product type)					
		4190-8603*	TrueSite Workstation Software only package, refer to page 7 for computer specifications reference (listings and approvals are not applicable)					
		4190-8901	Aftermarket Addition					
Computer Type (select one)		4190-7007	Desktop					
		4190-7008	Rack Mount	- (	Computer with keyboard and mouse; black/charcoal grey hou			ousing
(000	,	Model	Size (Diagona					
LCD	Monitor Only	4190-7122	17" (432 mm	n)				
Color	worntor Only	4190-7123	19" (483 mm	,	LCD Monitor	for desktop applic	ations; black housing	
Monitor								
(select one min.,	Monitor with	4190-7222	17" (432 mm	,	Desktop	LCD Monitor with	touchscreen and built-in ser	ial
two max.)	Touchscreen	4190-7223	19" (483 mm	,		controller; black l	nousing	
the many		4190-7224	19" (483 mm	n)   F	Rack Mount			
		Model	Description					
		4190-6006					403; order for aftermarket	
Internal Hardware Options (select as required)		4190-6034	Quad RS-232 Serial Port Card, select when more than two serial ports are required; may be needed for 2120 SLI connections; <b>PCI Slot card</b> with pluggable terminal block output; up to 2 maximum; <b>one 4190-6026 suppressor is require per connection (see below)</b>					
		4190-6038	Video Card; <b>PCI Slot; required for systems with two (2) monitors;</b> connect second monitor to card for expanded desktop (dualview) mode; connect both monitors to card for redundant (clone) mode					
		4190-6005	Tape Back-Up Unit; mounts in PC; <b>NOTE:</b> Not compatible with Windows Vista Business systems, for aftermarket use with Windows 95/98, XP, and 2000 systems only					
Serial Por	t Connectors	Serial Port Connectors 4190-6002 Transient Protected Connector, select one per connection to standard se						
(select as required)		4130-0002	Transient Prote	ected	d Connector,	select one per co	nnection to standard serial	l port
(select a		4190-6026						
	as required)	4190-6026	Transient Prot	ected	d Connector f	or Quad Serial Por	t Card; <b>one required per co</b>	nnection
Applicatio	as required) ons Software	4190-6026 4190-5050	Transient Prote	ected <b>mpat</b>	tible True	or Quad Serial Po Site Workstation S	t Card; <b>one required per co</b> oftware, includes: License, S	nnection
Applicatio (sele	as required) ons Software ect one)	4190-6026 4190-5050 4190-5051	Transient Prote Not DACR con DACR compa	ected mpat tible	tible True	or Quad Serial Pou Site Workstation S gle, Documentation	t Card; <b>one required per co</b> coftware, includes: License, S n	nnection
Applicatio (sele	as required) ons Software	4190-6026 4190-5050 4190-5051 4190-9807	Transient Prote Not DACR con DACR compa Upgrade stand	ected <b>mpat</b> tible dard T	tible True TrueSite Wor	or Quad Serial Po Site Workstation S	t Card; <b>one required per co</b> coftware, includes: License, S n	nnection
Applicatio (sele	as required) ons Software ect one)	4190-6026 4190-5050 4190-5051 4190-9807 <b>Configured</b>	Transient Prote Not DACR com DACR compa Upgrade stanc Aftermarket	ected mpat tible dard T <b>Des</b>	Connector f tible True Dong TrueSite Wor cription	or Quad Serial Por Site Workstation S gle, Documentation kstation to add DA	t Card; <b>one required per co</b> oftware, includes: License, S n CR capability	Security
Applicatio (sele Upgrad Networ	as required) ons Software ect one) e to DACR	4190-6026 4190-5050 4190-5051 4190-9807	Transient Prote Not DACR con DACR compa Upgrade stand	ected mpat tible dard T Des	d Connector f tible True Dong TrueSite Wor cription work Interfac	or Quad Serial Por Site Workstation S gle, Documentation kstation to add DA e for fixed, wired ir	t Card; <b>one required per co</b> oftware, includes: License, S o CR capability /out connections; <b>PCI Slot c</b>	Security
Applicatio (sele Upgrad Networ Mc (four (4)	as required) ons Software ect one) le to DACR k Interface odules maximum)	4190-6026 4190-5050 4190-5051 4190-9807 <b>Configured</b>	Transient Prote Not DACR com DACR compa Upgrade stanc Aftermarket	ected mpat tible dard T Des Netv Mod sepa	tible True TrueSite Wor cription work Interfac dular Network arately, listed	or Quad Serial Por Site Workstation S gle, Documentation kstation to add DA e for fixed, wired ir	t Card; <b>one required per co</b> oftware, includes: License, S CR capability /out connections; <b>PCI Slot c</b> ia Modules (select Media Mo	Security
Applicatio (sele Upgrad Networ Mc (four (4) Media M Modula	as required) ons Software ect one) e to DACR k Interface odules maximum) Modules for ar Network	4190-6026 4190-5050 4190-5051 4190-9807 <b>Configured</b> 4190-6032	Transient Prote Not DACR compa DACR compa Upgrade stance Aftermarket 4190-9820	ected mpat tible dard T Des Netv Mod sepa Wire Mod	d Connector f tible True Dong TrueSite Wor cription work Interfac dular Network arately, listed ed Media dule	or Quad Serial Por Site Workstation S gle, Documentation kstation to add DA e for fixed, wired ir (Interface for Med below); <b>PCI Slot</b> Select one per inp	t Card; <b>one required per co</b> oftware, includes: License, S CR capability /out connections; <b>PCI Slot c</b> ia Modules (select Media Mo	ard dules
Applicatio (sele Upgrad Networ Mc (four (4) Media M Modula Int	as required) ons Software ect one) e to DACR k Interface odules maximum) fodules for	4190-6026 4190-5050 4190-5051 4190-9807 <b>Configured</b> 4190-6032 4190-6033	Arrest   Arrest     Not DACR control   DACR compa     Upgrade stand   Aftermarket     4190-9820   4190-9821     4190-9822   4190-9823	ected mpat tible dard T Dese Netv Mod sepa Wire Mod	d Connector f tible True Dong TrueSite Wor cription work Interfac dular Network arately, listed ed Media dule er Optic dia Module	or Quad Serial Po Site Workstation S gle, Documentation kstation to add DA e for fixed, wired ir (Interface for Med below); <b>PCI Slot</b> Select one per inp media type, per M Modular Network I	t Card; <b>one required per co</b> oftware, includes: License, S CR capability /out connections; <b>PCI Slot c</b> ia Modules (select Media Mo <b>card</b> ut media type and one per ou odular Network Interface; mo nterface (see above)	ard dules utput ounts onto
Applicatio (sele Upgrad Networ Mc (four (4) Media M Modula Int	as required) ons Software ect one) e to DACR k Interface odules maximum) Modules for ar Network erface	4190-6026 4190-5050 4190-5051 4190-9807 <b>Configured</b> 4190-6032 4190-6033 4190-6036	Transient Prote Not DACR con DACR compa Upgrade stanc Aftermarket 4190-9820 4190-9821 4190-9822 4190-9823 2.8 GHz IMS F required to upg	ected mpat tible dard T Des Net Mod sepa Wire Mod Fibe Med	d Connector f tible True TrueSite Wor cription work Interfac dular Network arately, listed ed Media dule er Optic dia Module emory Upgra \$512 MB PC	or Quad Serial Po Site Workstation S gle, Documentation kstation to add DA e for fixed, wired ir (Interface for Med below); <b>PCI Slot</b> Select one per inp media type, per M Modular Network I ude, for computer in to 1 GB for operat	t Card; <b>one required per co</b> oftware, includes: License, S CR capability /out connections; <b>PCI Slot c</b> ia Modules (select Media Mo <b>card</b> ut media type and one per ou odular Network Interface; mo nterface (see above) dentification 51-TSP02-969 o ion with Windows XP	ard dules utput ounts onto
Applicatio (sele Upgrad Networ Mc (four (4) Media M Modula Int (select a	as required) ons Software ect one) e to DACR k Interface odules maximum) Modules for ar Network erface	4190-6026 4190-5050 4190-5051 4190-9807 <b>Configured</b> 4190-6032 4190-6033 4190-6036 4190-6037	Transient Prote Not DACR compa Upgrade stand Aftermarket 4190-9820 4190-9821 4190-9822 4190-9823 2.8 GHz IMS F required to upg GCC or IMS to Business CD a	ected mpat tible dard T Des Netv Mod sepa Wire Mod Fibe Med PC Me grade	d Connector f tible True Dong TrueSite Wor cription work Interfac dular Network arately, listed ed Media dule er Optic dia Module emory Upgra \$512 MB PC eSite Worksta cense, works	or Quad Serial Po Site Workstation S gle, Documentation kstation to add DA e for fixed, wired ir (Interface for Med below); <b>PCI Slot</b> Select one per inp media type, per M Modular Network I ude, for computer in to 1 GB for operation ation Software Upg	t Card; <b>one required per co</b> oftware, includes: License, S CR capability /out connections; <b>PCI Slot c</b> ia Modules (select Media Mo <b>card</b> ut media type and one per ou odular Network Interface; mo nterface (see above) dentification 51-TSP02-969 o	ard dules utput ounts onto nly; ta
Applicatio (sele Upgrad Networ Mc (four (4) Media M Modula Int (select a	as required) ons Software ect one) e to DACR k Interface odules maximum) Modules for ar Network erface as required) Upgrades	4190-6026 4190-5050 4190-5051 4190-9807 <b>Configured</b> 4190-6032 4190-6033 4190-6036 4190-6037 4190-9812	Transient Prote Not DACR con DACR compa Upgrade stand Aftermarket 4190-9820 4190-9821 4190-9822 4190-9823 2.8 GHz IMS F required to upg GCC or IMS to Business CD a existing Securi Hardware upg computer iden	ected mpat tible dard T Des Netw Mod sepa Wire Mod Fibe Med CC Mø grade D True and lid ity Dc rade t	I Connector f   tible True   tible True   trueSite Dong   trueSite Work   trueSite Work   work Interfac   dular Network   arately, listed Interfac   dular Network   arately, listed Interfac   dule Interfac   en Optic Interfac   dia Module Interfac   estite Worksta   cense, works Interfac   ongle and con   to migrate fro Interfac	or Quad Serial Poi Site Workstation S gle, Documentation kstation to add DA e for fixed, wired ir (Interface for Med below); <b>PCI Slot</b> Select one per inp media type, per M Modular Network I de, for computer in to 1 GB for operat ation Software Upg station software an mpatible hardware om Windows XP to 2-969 only; include	t Card; one required per co oftware, includes: License, S CR capability /out connections; PCI Slot c ia Modules (select Media Mo card ut media type and one per ou odular Network Interface; mo nterface (see above) dentification 51-TSP02-969 o ion with Windows XP grade; includes: Windows Vis	ard dules utput ounts onto nly; ta ; reuses witch, and
Applicatio (sele Upgrad Networ Mc (four (4) Media M Modula Int (select a System (select a	as required) ons Software ect one) e to DACR k Interface odules maximum) Modules for ar Network erface as required) Upgrades	4190-6026 4190-5050 4190-5051 4190-9807 <b>Configured</b> 4190-6032 4190-6033 4190-6036 4190-6037 4190-9812 4190-9813	Transient Prote Not DACR con DACR compa Upgrade stand Aftermarket 4190-9820 4190-9821 4190-9822 4190-9823 2.8 GHz IMS F required to upg GCC or IMS to Business CD a existing Securi Hardware upg computer iden	ected mpat tible dard T Netv Mod sepa Wire Mod Fibe Med PC Me grade o True and lid tity Dc rade t tificat ket (n	I Connector f   tible True   trueSite Dong   TrueSite Work   cription work Interfac   dular Network   arately, listed dular   ed Media   dule dule   er Optic   dia Module   emory Upgrade   eSite Workstacense, workstacense, workstacense, to migrate frottion   to migrate frottion 51-TSP1   mounting bra bra	or Quad Serial Por Site Workstation S gle, Documentation kstation to add DA e for fixed, wired ir (Interface for Med below); <b>PCI Slot</b> Select one per inp media type, per M Modular Network I ade, for computer in to 1 GB for operat ation Software upg station Software an mpatible hardware on Windows XP to 2-969 only; include cket replaces exist	t Card; one required per co coftware, includes: License, S CR capability Nout connections; PCI Slot c ia Modules (select Media Mo card ut media type and one per ou odular Network Interface; mo nterface (see above) dentification 51-TSP02-969 o ion with Windows XP grade; includes: Windows Vis d license, and documentation Windows Vista operation for es 1 GB RAM, cable, reset sw ing floppy disc drive cover pla	nnection Security ard dules utput ounts onto nly; ta n; reuses , reuses witch, and ate)
Applicatio (sele Upgrad Networ Mc (four (4) Media M Modula Int (select a System (select a	as required) ons Software ect one) e to DACR k Interface odules maximum) Modules for ar Network erface as required) Upgrades as required)	4190-6026 4190-5050 4190-5051 4190-9807 <b>Configured</b> 4190-6032 4190-6033 4190-6036 4190-6037 4190-9812 4190-9813 4190-9814 4190-8122	Transient Prote Not DACR compa Upgrade stance Aftermarket 4190-9820 4190-9821 4190-9822 4190-9823 2.8 GHz IMS F required to upg GCC or IMS to Business CD a existing Securi Hardware upg computer iden mounting brac TrueSite Work	ected mpat tible dard T Netv Mod sepa Wire Mod Fibe Med PC Me grade o True and lid tity Do rade t tificat ket (n	I Connector f   tible True   tible True   trueSite Dong   trueSite Work   cription work Interfac   dular Network   arately, listed ed Media   dule dule   er Optic dia Module   emory Upgrade 512 MB PC   eSite Worksta conset on the state of the state o	or Quad Serial Por Site Workstation S gle, Documentation kstation to add DA e for fixed, wired ir (Interface for Med below); <b>PCI Slot</b> Select one per inp media type, per M Modular Network I ade, for computer in to 1 GB for operat ation Software upg station Software an mpatible hardware on Windows XP to 2-969 only; include cket replaces exist ing	t Card; one required per co oftware, includes: License, S CR capability /out connections; PCI Slot c ia Modules (select Media Mo card ut media type and one per ou odular Network Interface; mo nterface (see above) dentification 51-TSP02-969 o ion with Windows XP grade; includes: Windows Vis d license, and documentation Windows Vista operation for es 1 GB RAM, cable, reset sy	nnection Security ard dules utput ounts onto nly; ta n; reuses , reuses witch, and ate)
Applicatio (sele Upgrad Networ Mc (four (4) Media M Modula Int (select a System (select a	as required) ons Software ect one) e to DACR k Interface odules maximum) Modules for ar Network erface as required) Upgrades as required)	4190-6026 4190-5050 4190-5051 4190-9807 <b>Configured</b> 4190-6032 4190-6033 4190-6036 4190-6037 4190-9812 4190-9813 4190-9814 4190-8122 4190-8923	Transient Prote Not DACR compa Upgrade stand Aftermarket 4190-9820 4190-9821 4190-9822 4190-9823 2.8 GHz IMS F required to upg GCC or IMS to Business CD a existing Securi Hardware upgi computer iden mounting brac TrueSite Work	ected mpat tible dard T Des Netv Mod sepa Wire Mod Sepa Mod PC Me grade D D C Me grade D Tue and lid ity Do rade 1 tificat	d Connector f tible True TrueSite Work cription work Interfac dular Network arately, listed dule er Optic dia Module emory Upgra 512 MB PC eSite Worksta congle and con to migrate fro tion 51-TSP1 mounting bra on Programmon Aftermarke	or Quad Serial Por Site Workstation S gle, Documentation kstation to add DA e for fixed, wired in (Interface for Med below); <b>PCI Slot</b> Select one per inp media type, per M Modular Network I ade, for computer in to 1 GB for operat ation Software Upg tation software an impatible hardware om Windows XP to 2-969 only; include cket replaces exist ing at Programming	t Card; one required per co coftware, includes: License, S CR capability n/out connections; PCI Slot c ia Modules (select Media Mo card ut media type and one per ou odular Network Interface; mo nterface (see above) dentification 51-TSP02-969 o ion with Windows XP grade; includes: Windows Vis d license, and documentation Windows Vista operation for es 1 GB RAM, cable, reset sw ing floppy disc drive cover pla Select Programming Items b	nnection Security ard dules utput bunts onto nly; ta n; reuses vitch, and ate) below
Applicatio (sele Upgrad Networ Mc (four (4) Media M Modula Int (select a System (select a	as required) ons Software ect one) e to DACR k Interface odules maximum) Modules for ar Network erface as required) Upgrades as required) ramming ect one)	4190-6026 4190-5050 4190-5051 4190-9807 <b>Configured</b> 4190-6032 4190-6033 4190-6037 4190-9812 4190-9813 4190-9813 4190-9814 4190-8122 4190-8923 4190-4006	Transient Prote Not DACR compa Upgrade stand Aftermarket 4190-9820 4190-9821 4190-9822 4190-9823 2.8 GHz IMS F required to upg GCC or IMS to Business CD a existing Securi Hardware upg computer iden mounting brac TrueSite Work AutoCAD DXF	ected mpat tible dard T Desc Netw Mod sepa Wire Mod PC Mod PC MO PC PC PC PC PC PC PC PC PC PC PC PC PC PC PC PC PC P	d Connector f tible True TrueSite Wor cription work Interfac dular Network arately, listed ed Media dule er Optic dia Module emory Upgra e 512 MB PC eSite Worksta congle and con to migrate fro tion 51-TSP1 mounting bra on Programm on Aftermarke WG file, one	or Quad Serial Por Site Workstation S gle, Documentation kstation to add DA e for fixed, wired in c Interface for Med below); <b>PCI Slot</b> Select one per inp media type, per M Modular Network I to 1 GB for operat ation Software Upg tation software upg om Windows XP to 2-969 only; include cket replaces exist ing et Programming floor plan (multiple	t Card; one required per co coftware, includes: License, S CR capability Nout connections; PCI Slot c ia Modules (select Media Mo card ut media type and one per ou odular Network Interface; mo nterface (see above) dentification 51-TSP02-969 o ion with Windows XP grade; includes: Windows Vis d license, and documentation Windows Vista operation for es 1 GB RAM, cable, reset sw ing floppy disc drive cover pla Select Programming Items to e floor plans require dedicated	nnection Security ard dules utput ounts onto nly; ta n; reuses vitch, and ate) below d files)
Applicatio (sele Upgrad Networ Mc (four (4) Media M Modula Int (select a System (select a Program	as required) ons Software ect one) e to DACR k Interface odules maximum) Modules for ar Network erface as required) Upgrades as required) ramming ect one)	4190-6026 4190-5050 4190-5051 4190-9807 <b>Configured</b> 4190-6032 4190-6033 4190-6037 4190-9812 4190-9813 4190-9813 4190-9814 4190-8122 4190-8923 4190-4006 4190-4007	Transient Prote Not DACR compa Upgrade stand Aftermarket 4190-9820 4190-9821 4190-9822 4190-9823 2.8 GHz IMS F required to upg GCC or IMS to Business CD a existing Securi Hardware upg computer iden mounting brac TrueSite Work AutoCAD DXF Custom Banne	ected mpat tible dard T Desc Netw Mod sepa Wire Mod PC Mod PC MO PC MO PC MO PC MO PC MO PC MO PC MO PC MO PC PC P	d Connector f tible True TrueSite Wor cription work Interfac dular Network arately, listed ed Media dule er Optic dia Module emory Upgra 6 512 MB PC eSite Worksta congle and con to migrate fro tion 51-TSP1 mounting bra on Programm on Aftermarke WG file, one ows custom	or Quad Serial Por Site Workstation S gle, Documentation kstation to add DA e for fixed, wired in c Interface for Med below); <b>PCI Slot</b> Select one per inp media type, per M Modular Network I to 1 GB for operat ation Software Upg tation software upg om Windows XP to 2-969 only; include cket replaces exist ing et Programming floor plan (multiple	t Card; one required per co coftware, includes: License, S CR capability n/out connections; PCI Slot c ia Modules (select Media Mo card ut media type and one per ou odular Network Interface; mo nterface (see above) dentification 51-TSP02-969 o ion with Windows XP grade; includes: Windows Vis d license, and documentation Windows Vista operation for es 1 GB RAM, cable, reset sw ing floppy disc drive cover pla Select Programming Items b	nnection Security ard dules utput ounts onto nly; ta n; reuses vitch, and ate) below d files)
Applicatio (sele Upgrad Networ Mc (four (4) Media M Modula Int (select a System (select a Program (select iter	as required) ons Software ect one) e to DACR k Interface odules maximum) Modules for ar Network erface as required) Upgrades as required) ramming ect one)	4190-6026 4190-5050 4190-5051 4190-9807 <b>Configured</b> 4190-6032 4190-6033 4190-6036 4190-6037 4190-9812 4190-9813 4190-9814 4190-88122 4190-8923 4190-4006 4190-4007 4190-4008	Transient Prote Not DACR compa Upgrade stand Aftermarket 4190-9820 4190-9821 4190-9822 4190-9823 2.8 GHz IMS F required to upg GCC or IMS to Business CD a existing Securi Hardware upg computer iden mounting brac TrueSite Work AutoCAD DXF Custom Banne 25 Custom Act	ected mpat tible dard T Des Netw Mod sepa Wire Mod Fibe Med PC Med PC Med grade D Truee and lidd tity Do Truea D True statio Statio C m D er; alld tion N	I Connector f   tible True   tible True   TrueSite Work   cription work Interfac   dular Network arately, listed   dular Network arately, listed   ed Media dule   dule arately, listed   er Optic dia Module   emory Upgrade 512 MB PC   eSite Workstat cense, works   to migrate from to migrate from   tion 51-TSP1 mounting brain   on Programmer on Aftermarkee   WG file, one ows custom   ows custom Messages	or Quad Serial Por Site Workstation S gle, Documentation kstation to add DA e for fixed, wired ir c Interface for Med below); <b>PCI Slot</b> Select one per inp media type, per M Modular Network I de, for computer in to 1 GB for operat ation Software Upg station Software upg station software an mpatible hardware om Windows XP to 2-969 only; include cket replaces exist ing et Programming floor plan (multiple .bmp file to be disp	t Card; one required per co coftware, includes: License, S CR capability Nout connections; PCI Slot c ia Modules (select Media Mo card ut media type and one per ou odular Network Interface; mo nterface (see above) dentification 51-TSP02-969 o ion with Windows XP grade; includes: Windows Vis d license, and documentation Windows Vista operation for es 1 GB RAM, cable, reset sw ing floppy disc drive cover pla Select Programming Items to e floor plans require dedicated	nnection Security ard dules utput ounts onto nly; ta n; reuses vitch, and ate) below d files)
Applicatio (sele Upgrad Networ Mc (four (4) Media M Modula Int (select a System (select a Program (select iter requirem quantity	as required) ons Software act one) e to DACR k Interface odules maximum) Modules for ar Network erface as required) Upgrades as required) ramming ect one) ming Items ms per system nents; select of items as	4190-6026 4190-5050 4190-5051 4190-9807 <b>Configured</b> 4190-6032 4190-6033 4190-6036 4190-6037 4190-9812 4190-9813 4190-9814 4190-8122 4190-8923 4190-8923 4190-4006 4190-4009	Transient Prote Not DACR compa Upgrade stance Aftermarket 4190-9820 4190-9821 4190-9822 4190-9823 2.8 GHz IMS F required to upg GCC or IMS to Business CD a existing Securi Hardware upg computer iden mounting bracc TrueSite Work AutoCAD DXF Custom Banne 25 Custom Act 25 Travel Scree	ected mpat tible dard T Netw Mod sepa Wire Mod Fibe Med Fibe Med PC M Med Fibe Med C C M G grade D True and lid ity Dc C C M G grade D True fit cat fi fibe C Med Mod Sepa Sepa Sepa Sepa Sepa Sepa Sepa Sepa	I Connector f   tible True   tible True   TrueSite Work   cription work Interfac   dular Network arately, listed   dular Network arately, listed   ed Media dule   dule arately, listed   er Optic dia Module   emory Upgrade 512 MB PC   eSite Workstat cense, works   to migrate from to migrate from   tion 51-TSP1 mounting brain   on Programmer on Aftermarkee   WG file, one ows custom   ows custom Messages	or Quad Serial Por Site Workstation S gle, Documentation kstation to add DA e for fixed, wired ir c Interface for Med below); <b>PCI Slot</b> Select one per inp media type, per M Modular Network I de, for computer in to 1 GB for operat ation Software Upg station Software upg station software an mpatible hardware om Windows XP to 2-969 only; include cket replaces exist ing et Programming floor plan (multiple .bmp file to be disp	t Card; one required per co coftware, includes: License, S CR capability Nout connections; PCI Slot c ia Modules (select Media Mo card ut media type and one per ou odular Network Interface; mo nterface (see above) dentification 51-TSP02-969 o ion with Windows XP grade; includes: Windows Vis d license, and documentation Windows Vista operation for es 1 GB RAM, cable, reset sw ing floppy disc drive cover pla Select Programming Items to e floor plans require dedicated	nnection Security ard dules utput ounts onto nly; ta n; reuses vitch, and ate) below d files)
Application (select Upgrad Networ Mc (four (4) Media M Modula Int (select a System (select a Program (select iter requirem quantity red	as required) ons Software ect one) e to DACR k Interface odules maximum) Modules for ar Network erface as required) Upgrades as required) ramming ect one) ming Items ms per system nents; select of items as quired)	4190-6026 4190-5050 4190-5051 4190-9807 <b>Configured</b> 4190-6032 4190-6033 4190-6037 4190-9812 4190-9812 4190-9813 4190-9814 4190-8122 4190-8923 4190-4006 4190-4007 4190-4009 4190-4010	Transient Prote Not DACR compa Upgrade stanc Aftermarket 4190-9820 4190-9821 4190-9822 4190-9823 2.8 GHz IMS F required to upg GCC or IMS to Business CD a existing Securi Hardware upg computer iden mounting brac TrueSite Work AutoCAD DXF Custom Banne 25 Custom Act 25 Travel Scre 25 Status Icon	ected mpat tible dard T Des Netv Mod sepa Wire Mod Fibe Mod Fibe Mod Fibe Mod Fibe Mod Fibe Mod Fibe Mod Fibe C Ma grade D True and Iii ty Do True and I True and Iii ty Do True and I True and I True and I True tificat ket (n Do True and I I tificat ket (n Do True and I I tificat ti	a Connector f   tible True   tible True   trueSite Work   cription work Interfac   dular Network arately, listed   arately, listed arately, listed   ed Media arately, listed   dule arately, listed   er Optic arately   dia Module arony Upgrate   eSite Worksta cense, works   ongle and con to migrate from the second con   to migrate from the second con programme   on Programme on Aftermarkee   WG file, one ows custom   wessages eys (selective)	or Quad Serial Po Site Workstation S gle, Documentation kstation to add DA e for fixed, wired in c Interface for Med below); <b>PCI Slot</b> Select one per inp media type, per M Modular Network I de, for computer in to 1 GB for operat ation Software Upg station software an mpatible hardware om Windows XP to 2-969 only; include cket replaces exist ing et Programming floor plan (multiple .bmp file to be disp e zooming)	t Card; one required per co coftware, includes: License, S CR capability Nout connections; PCI Slot c ia Modules (select Media Mo card ut media type and one per ou odular Network Interface; mo nterface (see above) dentification 51-TSP02-969 o ion with Windows XP grade; includes: Windows Vis d license, and documentation Windows Vista operation for es 1 GB RAM, cable, reset sw ing floppy disc drive cover pla Select Programming Items to e floor plans require dedicated	nnection Security ard dules utput ounts onto nly; ta n; reuses vitch, and ate) below d files)
Application (select Upgrad Networ Mc (four (4) Media M Modula Int (select a System (select a Program (select iter requirem quantity req	as required) ons Software ect one) e to DACR k Interface odules maximum) Modules for ar Network erface as required) Upgrades as required) ramming ect one) ming Items ms per system hents; select of items as quired) selection of	4190-6026 4190-5050 4190-5051 4190-9807 <b>Configured</b> 4190-6032 4190-6033 4190-6037 4190-9812 4190-9812 4190-9813 4190-9814 4190-8122 4190-8923 4190-4006 4190-4007 4190-4008 4190-4010 4190-4011	Transient Prote Not DACR compa Upgrade stance Aftermarket 4190-9820 4190-9821 4190-9822 4190-9823 2.8 GHz IMS F required to upg GCC or IMS to Business CD a existing Securi Hardware upg computer iden mounting brac TrueSite Work AutoCAD DXF Custom Banne 25 Custom Act 25 Travel Scre 25 Status Icon 25 Control Fur	ected mpat tible dard T Des Netv Mod sepa Wire Mod Fibe Mod Fibe Mod PC MM grade D True and lid ity Dc True and lid ity Dc rade 1 tificat ket (n station N een K is motion N	d Connector f tible True TrueSite Wor cription work Interfac dular Network arately, listed ed Media dule er Optic dia Module emory Upgra e 512 MB PC eSite Worksta cense, works ongle and con to migrate fro tion 51-TSP1 mounting bra on Programm on Aftermarka WG file, one ows custom Messages eys (selective hs; On/Off, By	or Quad Serial Po Site Workstation S gle, Documentation kstation to add DA e for fixed, wired ir c Interface for Med below); <b>PCI Slot</b> Select one per inp media type, per M Modular Network I de, for computer in to 1 GB for operat ation Software Upg station software upg station software an mpatible hardware om Windows XP to 2-969 only; include cket replaces exist ing et Programming floor plan (multiple bmp file to be disp e zooming)	t Card; one required per co oftware, includes: License, S CR capability /out connections; PCI Slot c ia Modules (select Media Mo card ut media type and one per ou odular Network Interface; mo nterface (see above) dentification 51-TSP02-969 o ion with Windows XP grade; includes: Windows Vis d license, and documentation Windows Vista operation for es 1 GB RAM, cable, reset sw ing floppy disc drive cover pla Select Programming Items to e floor plans require dedicated	nnection Security ard dules utput ounts onto nly; ta n; reuses vitch, and ate) below d files)
Application (select Upgrad Networ Mc (four (4) Media M Modula Int (select a System (select a Program (select iter requirem quantity req	as required) ons Software ect one) e to DACR k Interface odules maximum) Modules for ar Network erface as required) Upgrades as required) ramming ect one) ming Items ms per system hents; select of items as quired)	4190-6026 4190-5050 4190-5051 4190-9807 <b>Configured</b> 4190-6032 4190-6033 4190-6037 4190-9812 4190-9812 4190-9813 4190-9814 4190-8122 4190-8923 4190-4006 4190-4007 4190-4009 4190-4010	Transient Prote Not DACR compa Upgrade stance Aftermarket 4190-9820 4190-9821 4190-9822 4190-9823 2.8 GHz IMS F required to upg GCC or IMS to Business CD a existing Securi Hardware upg computer iden mounting bracc TrueSite Work AutoCAD DXF Custom Banne 25 Custom Act 25 Travel Scre 25 Status Icon 25 Control Fur Convert one (1	ected mpat tible dard T Des Netv Mod sepa wire Mod Fibe Med PC Mø grade D True and lid ity Do PC Mø grade D True and lid ity Do Station N B Station N B Station N B Station N B Station N B Station N B Station N B Station N B Station N B Station N B Station N B Station N B Station N B Station N B Station N	I Connector f   tible True   tible True   trueSite Dong   trueSite Work   trueSite Work   work Interfac   dular Network   arately, listed Interfac   dular Network   arately, listed Interfac   dule Interfac   en Optic Interfac   dia Module Interfac   emory Upgras   as 512 MB PC Interfac   eSite Worksta   cense, works Interfac   ongle and con   to migrate frog   on Programm Intermarke   WG file, one Intermarke   wessages Intermarke   teys (selectiv)   isting IMS Sci Sci	or Quad Serial Po Site Workstation S gle, Documentation kstation to add DA e for fixed, wired ir c Interface for Med below); <b>PCI Slot</b> Select one per inp media type, per M Modular Network I de, for computer in to 1 GB for operat ation Software Upg station software upg station software an mpatible hardware om Windows XP to 2-969 only; include cket replaces exist ing et Programming floor plan (multiple bmp file to be disp e zooming)	t Card; one required per co coftware, includes: License, S CR capability /out connections; PCI Slot c ia Modules (select Media Mo card ut media type and one per ou odular Network Interface; mo nterface (see above) dentification 51-TSP02-969 o ion with Windows XP grade; includes: Windows Vis d license, and documentation Windows Vista operation for es 1 GB RAM, cable, reset sw ing floppy disc drive cover pla Select Programming Items to a floor plans require dedicated blayed in workstation top bank Workstation Screen	nnection Security ard dules utput ounts onto nly; ta n; reuses vitch, and ate) below d files)

Please Note: Equipment may vary due to computer design changes. Contact your local Simplex product supplier for exact equipment specifications.

## **TrueSite Workstation Equipment Specifications**

Computers	and Accessories (Please note that	t equipment and specifications may	vary due to equipment design changes)	
Model	Description	Dimensions	Power Ratings	
4190-7007	Desktop Computer	16-7/8" W x 7" H x 17-5/8" D (429 mm x 178 mm x 448 mm)	95-132 VAC; 180-264 VAC, auto-range; 47 to 63 Hz; 2 A @ 120 VAC (240 VA)	
4190-7008	Rack Mount Computer	19" W x 7" H x 17-5/8" D (483 mm x 178 mm x 448 mm)		
NA	Rack Mount Keyboard Tray (included with computer)	19" W x 1-3/4" H x 12-3/4" D (483 mm x 44 mm x 324 mm)	NA	
LCD Monito	ors (Please note that equipment and	d specifications may vary due to equ	uipment design changes)	
Model	Description	Dimensions	Power Ratings	
4190-7122	17" Desktop	14-13/16" W x 15-5/16" H x 7-1/8" D	34 W max., 100-264 VAC, 50/60 Hz,	
4190-7222	17" Desktop with Touchscreen	(375 mm x 389 mm x 180 mm)	auto-select; 0.59 A @ 120 VAC (71 VA	
4190-7123	19" Desktop	16-1/2" W x 16-13/16" H x 7-7/8" D		
4190-7223	19" Desktop with Touchscreen	(418 mm x 428 mm x 200 mm)	40 W max., 100-264 VAC, 50/60 Hz,	
4190-7224	19" Rack Mount with Touchscreen	19" W x 17-1/2" H x 2-7/16" D (483 mm x 445 mm x 71 mm)	auto-select; 0.8 A @ 120 VAC (96 V	
Computer M	Inimum Specifications Referenc	e*		
Enclosure*	Passive backplane with: 7 PCI slots card; locked door protecting access		features: key lock reset switch; fan monitor	

Computer\* Microsoft Windows Vista or Windows XP compatible, 2.8 GHz minimum CPU with: 2 GB RAM, 2 Serial ports, 1 Parallel port, 2 USB ports, 1 PS/2 mouse port, 1 PS2 mouse & keyboard adapter cable; SVGA video output with 16 MB VRAM, CD R/W, 101 key keyboard, 1.44 MB floppy drive (optional), 40 GB minimum hard drive; two button PS/2 mouse with scroll wheel

\* PLEASE NOTE: Simplex 4190 Series computers are Agency listed for use with TrueSite Workstation software. For applications where Agency listings are not required, TrueSite Workstation software should be compatible with most computers meeting the stated minimum specifications. However, due to computer manufacturers potentially using unique and/or proprietary drivers, hardware, or other software not tested with TrueSite Workstation software, there may be incompatibilities. If other computers are used, proper operation with TrueSite Workstation software may require technical adjustments by a qualified computer technician and would be the sole responsibility of the computer supplier and computer manufacturer.

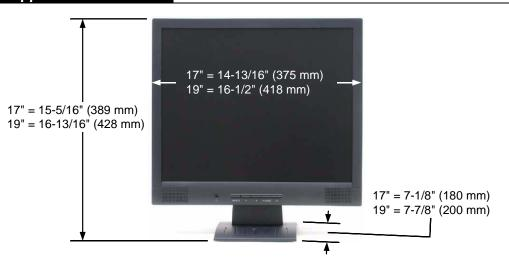
#### **Computer Port Reference**

**Operating Humidity** 

	-
RS-232 Serial Ports	Two standard, up to 10 total with optional 4190-9824 Quad Serial Port Card
Parallel Port	One available
Printable Information	Historical log reports, TrueAlarm Service Reports, System Activity Reports, and screen captures configurable as negative images to reverse black backgrounds
Automatic Printer Selection	Information can be routed (vectored) by type
Printer Compatibility	UL listed printer 4190-9013 is recommended (see data sheet S4190-0011); other serial or parallel port printers per Microsoft Windows Vista operating system compatibility
USB Serial Port Printers	USB connected printers will support graphics and Print Screen command (not report or event printing)
Environmental Specificat	tions
Operating Temperature	32° to 120° F (0° to 49° C)

up to 93% RH, non-condensing, at 90° F (32° C)

## LCD Monitor Appearance Reference



## Serial Line Interface (SLI)

Serial Line Interface (SLI) connections to the TrueSite Workstation allow existing 2120 Multiplex systems to interface with network products. The operator conveniences of the TrueSite Workstation are available for monitoring the status of the 2120 Multiplex systems as well as allowing system expansion with networked fire alarm control panels.

#### Hardware Requirements:

- Each 2120 requires a dedicated RS-232 port in its 1. CPU, configured for "Computer" interface, to be connected to a TrueSite Workstation serial port. Multiple 2120 connections may require the 4190-6034 Quad Serial Port Card, refer to information on page 6.
- Disk copy of SLI "dump" file for each 2120 2. Multiplex System's existing point data must be downloaded using service software.
- 3. Each 2120 connection requires transient protection, refer to details on page 6.

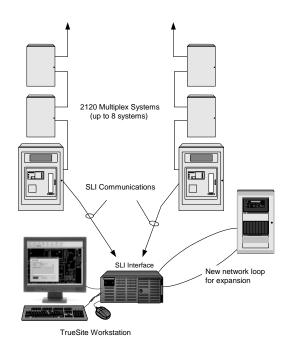
#### Software Requirements:

**Simplex** 

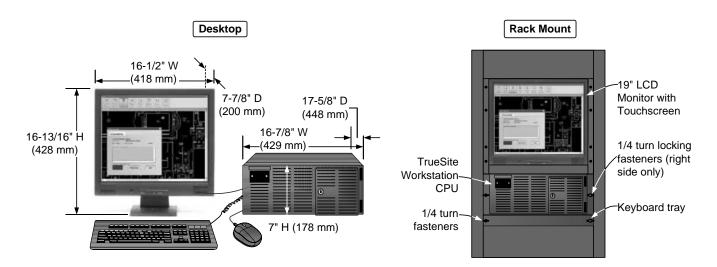
- 1. All connected 4100/4120 network nodes require revision 8.03 or higher software.
- 2120 CPU software must be revision 5.44 or higher. 2.
- 3. Network Interface firmware must be 3.02 or higher.

2120 BMUX (CPU) Upgrade Equipment. Please refer to data sheet S4100-0048 for information on the 4100-6065 Transponder Interface Module that upgrades 2120 Transponders for direct communication with 4100U panels.

## Hardware Reference with 19" Monitor



Serial Line Interface Connections



Tyco is a registered trademark of Tyco International Services GMBH and is used under license. Simplex, the Simplex logo, TrueSite, MINIPLEX, and TrueAlarm are trademarks of Tyco International Ltd. and its affiliates and are used under license. Microsoft, Windows, and Vista are trademarks of Microsoft Corporation in the United States and/or other countries. AutoCAD is a trademark of Autodesk, Inc. Sur-Gard DACRs are a product of Digital Security Controls Ltd (DSC), a Tyco company. Contact ID is a trademark of Pittway Corporation.

Tyco Safety Products Westminster • Westminster, MA • 01441-0001 • USA

S4190-0016-5 6/2008

www.tycosafetyproducts-usa-wm.com

© 2008 Tyco Safety Products Westminster. All rights reserved. All specifications and other information shown were current as of document revision date and are subject to change without notice.